


- UL 555 & CAN/ULC-S112 Classified Dynamic Fire Damper, 3 Hr. Label (File # R25565).
- NFPA 80, 90A & 101 compliant.
- NBC and IBC building codes compliant.



MODEL 53BVD • TYPE B

VERTICAL MOUNT

5300D SE

DYNAMIC 3 HOUR LABEL

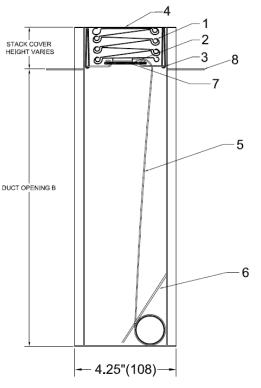
## STANDARD CONSTRUCTION

**DEPTH:** 4 <sup>1</sup>/<sub>4</sub> " (108).

**FRAME:** Roll formed 20 Ga. galvanized steel with hemmed edge. **BLADE:** Roll formed 22 Ga. galvanized steel.

Interlocking curtain type blades.

FUSIBLE LINK: 165°F (74 C).




# MODEL 53BVD (VERTICAL MOUNT)

| FIRE DAMPER COMPONENTS   |                          |  |  |  |
|--------------------------|--------------------------|--|--|--|
| 1. Blade                 | 5. Constant Force Spring |  |  |  |
| 2. Fusible Link Assembly | 6. Lock Ramp             |  |  |  |
| 3. Link Strap            | 7. Blade Stiffener       |  |  |  |
| 4. Frame                 | 8. Blade Stack Cover     |  |  |  |

# OPTIONAL CONSTRUCTION

- □ Factory supplied Sleeve 22, 20, 18 or 16 Ga. \*Sleeve length required.
- □ Access Door factory mounted in a common sleeve.
- □ 212°F (100 C) Fusible Link [max. size 48" x 44" (1219 x 1118).
- $\Box$  1 <sup>1</sup>/<sub>2</sub>" x 1 <sup>1</sup>/<sub>2</sub>" Retaining Angles.



#### DYNAMIC CLOSURE RATINGS:

- 2000 fpm (10.2 m/s) on all sizes.
- 5000 fpm (25.4 m/s) up to 24" x 20" (610 x 508) duct size.
- 4" w.g. (1kPa) maximum pressure on all sizes.

### MAINTENANCE RECOMMENDATIONS:

NFPA 80 advises that fire dampers be inspected and tested 1 year after installation, then every 4 years minimum. More frequent inspections may be required due to system use and air conditions, or applicable local codes.

### NOTES:

Dampers are furnished approximately  $\ensuremath{\mathcal{V}}$  "(6) smaller than the given duct dimensions.

These dynamic dampers are UL//ULC approved for use in HVAC systems where the fans remain on in the event of fire.

3 hr. labeled fire dampers are suitable for use in fire separations with a fire resistance rating of 4 hours or less.

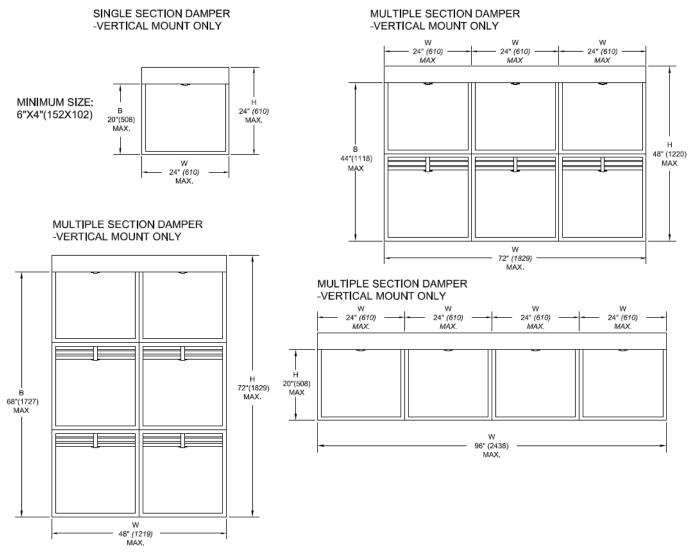
Fire dampers must be installed in accordance with manufacturer's instructions. Refer to Alumavent installation instructions for details.

Dimensions are shown in inches (mm).



5300D SERI DYNAMIC 3 HOUR LABEL FIRE DAMPER VERTICAL MOUNT

**MODEL 53BVD • TYPE B** 



NOTE: SEE 3 HOUR DYNAMIC TYPE B SIZING CHART SC53BD FOR OVERALL DAMPER DIMENSIONS.

| REF. # | QTY. | DUCT WIDTH<br>(W) | DUCT HEIGHT<br>(H) | MOUNT<br>(V only) | ACCESSORIES |
|--------|------|-------------------|--------------------|-------------------|-------------|
|        |      |                   |                    | V                 |             |
|        |      |                   |                    | V                 |             |
|        |      |                   |                    | V                 |             |
|        |      |                   |                    | V                 |             |
|        |      |                   |                    | V                 |             |
|        |      |                   |                    | V                 |             |

\*DAMPER WILL BE MANUFACTURED APPROXIMATELY 1/4" (6) SMALLER THAN GIVEN DUCT DIMENSIONS.

| PROJECT NAME: | ENGINEER:       |
|---------------|-----------------|
| CONTRACTOR:   | SUBMITTAL DATE: |

Dimensions are shown in inches (mm).

Information shown herein is subject to change without notice or obligation.